SHERWIN-WILLIAMS.

NEW RESIDENTIAL COLOR SOLUTIONS LOOKBOOK

COLOR WITH CURB APPEAL

MAKE A DECISION WITH IMPACT.

Home buyers from millennial to baby boomers, crave houses designed with a customized, personal approach that are situated in neighborhoods which are community centered. With an increased desire for accessibility, comfort and safety, new residential construction requires creative adaptability to meet consumer's evolving needs with social and personal preferences. Today's socially and environmentally conscious consumers continue to seek out dwellings that have distinction, reflecting their unique style through color and design of their personal retreat, their home.

Differentiation in this industry makes all the difference. This guide is a reference on how to utilize and apply these fresh new color palettes strategically to help make your homes stand out.







Incorporate up-to-date colors that enhance vour home designs. while keeping in mind the coordinating building materials and architectural style of your home design.

BUILD YOUR COLOR CONFIDENCE

Enhance curb appeal with paint products that perform in appropriate up-to-date colors, in order to attract home buyers and create a lasting impression.

DIRECTIONAL COLORS



When considering colors for your neighborhood, it is also important to think about color application, and how and where you can utilize new shades in creative ways.

GEOGRAPHIC LOCATION

Hone in on a color palette that reflects your local landscape and compliments native building materials.

It is important to consider the region in which your community will be built. In sunnier climates, crisper and cleaner colors with high light reflectance values are more acceptable. Darker, more saturated colors may be best suited for smaller accents areas such as an entry door where an overhang or porch can provide protection from the elements.



ARCHITECTURAL STYLE



From traditional to contemporary and suburban to urban. it is key to select a color palette that compliments the home's architectural style and the neighborhood in which it is situated.


Pre-planning of future color schemes within a neighborhood creates a cohesive community that can allow for individual creative expression once a home buyer is involved.

DEMOGRAPHICS

When determining color selections, make sure to take inventory of your customer's preferences and the type of house they crave in order to better attract prospective home buyers.

Each generational group are looking for the right type of home to fit their lifestyle and family. The style of the home along with well thought out color palettes can help make the process easier.







ACCESS COLOR TOOLS

Before you start exploring the new residential color palettes know that you don't have to make a single color decision on your own. Qualifying projects are eligible for help from our expert Color Marketing and Design team.

COLOR MARKETING & DESIGN SERVICES

EXTERIOR & INTERIOR PHOTO IMAGING

Our color experts will provide three renderings featuring three different schemes. We offer two project types, a digital presentation (PDF) or our Color Visualizer that allows you to change color in real-time.

CUSTOM COLOR CARDS & FAN DECKS

Create color cards or fan decks with custom selected colors. Great for organizing and mixing paint color offerings for different paint grades options. Color cards can show interior offerings as well as exterior schemes.

COLOR PALETTE DEVELOPMENT

If you don't have access to a designer we can help. We have new residential color experts on staff able to help you nail down your next projects color palette. If it is time to review and update your current colors, our professionals can give suggestions to keep your homes up-to-date on the latest design trends.

VIRTUAL COLOR CONSULTATIONS

Meet with one of our color experts for an in-depth, project specific, color conversation.

READY-TO-GO COLOR CARDS

After extensive market research, our color experts have designed various color cards with schemes and selections using our most popular colors. All items can be customized to include your company name, logo or property location.

Want to learn more? Have a Sherwin-Williams representative contact you by calling 1-800-524-5979.



Utilize our online Color Visualizer to explore color in real-time. Our Color Marketing & Design experts will choose three schemes for your consideration. Upon completion, a link is sent to your local Sherwin-Williams representative, with your project available for viewing online. This interactive tool allows you to preview color selections on your property or make changes as needed.

COLOR IN ACTION

In the spirit of self expression, today's home buyers value customized color selections. The right palette can give a home instant curb appeal. With so many color options it can be an overwhelming experience, however with the right color tools, it can help streamline the color decision process. Professionally curated color selections, with the guidance of our color experts, can help to let your homes evolve with current trends and regional color preferences.



USE OUR COLOR VISUALIZER TO EXPLORE OPTIONS.



Scheme 1

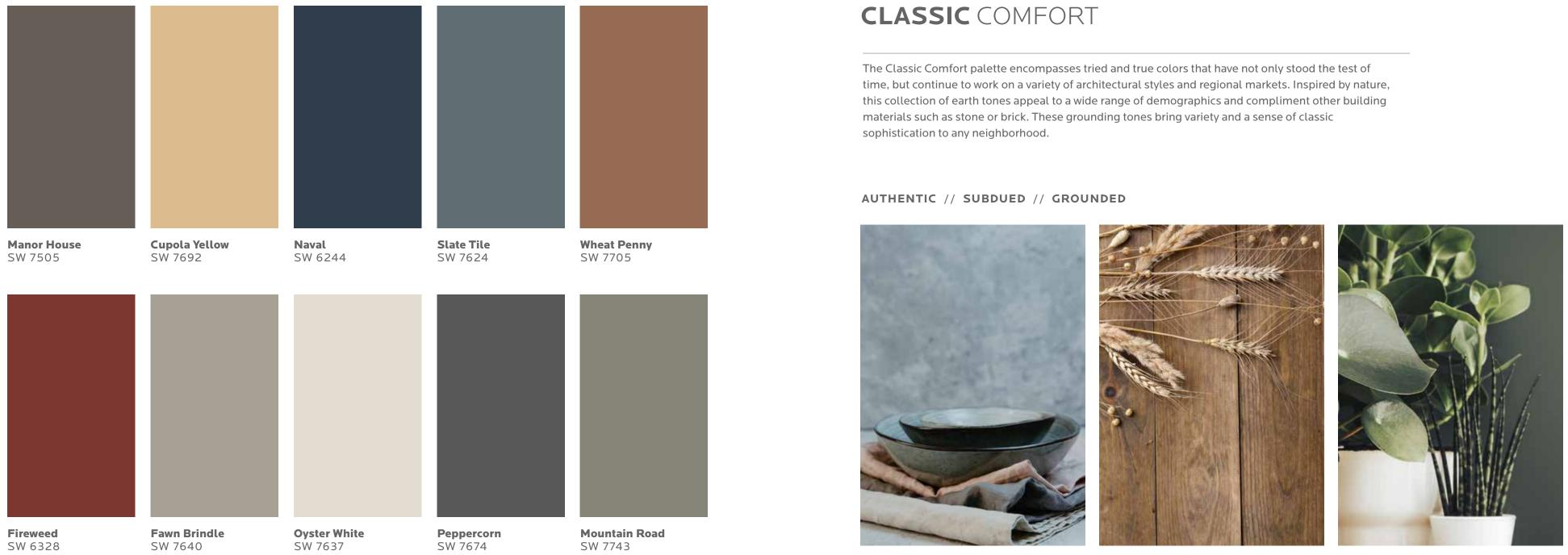






Scheme 3

CLASSIC COMFORT | AUTHENTIC // SUBDUED // GROUNDED



CLASSIC COMFORT

AUTHENTIC // SUBDUED // GROUNDED



FEATURED COLORS

Image 1 – SW 7640 Fawn Brindle // SW 7743 Mountain Road // SW 7637 Oyster White // SW 7505 Manor House *Image 2* – SW 7692 Cupola Yellow // SW 7637 Oyster White // SW 7674 Peppercorn

CLASSIC COMFORT

AUTHENTIC // SUBDUED // GROUNDED



FEATURED COLORS Image 3 – SW 7624 Slate Tile // SW 7637 Oyster White // SW 7674 Peppercorn // SW 7705 Wheat Penny

CLASSIC COMFORT

AUTHENTIC // SUBDUED // GROUNDED



FEATURED COLORS

Image 1 – SW 7640 Fawn Brindle // SW 7637 Oyster White // SW 6328 Fireweed *Image 2* – SW 7743 Mountain Road // SW 7674 Peppercorn // SW 7637 Oyster White // SW 0045 Antiquarian Brown

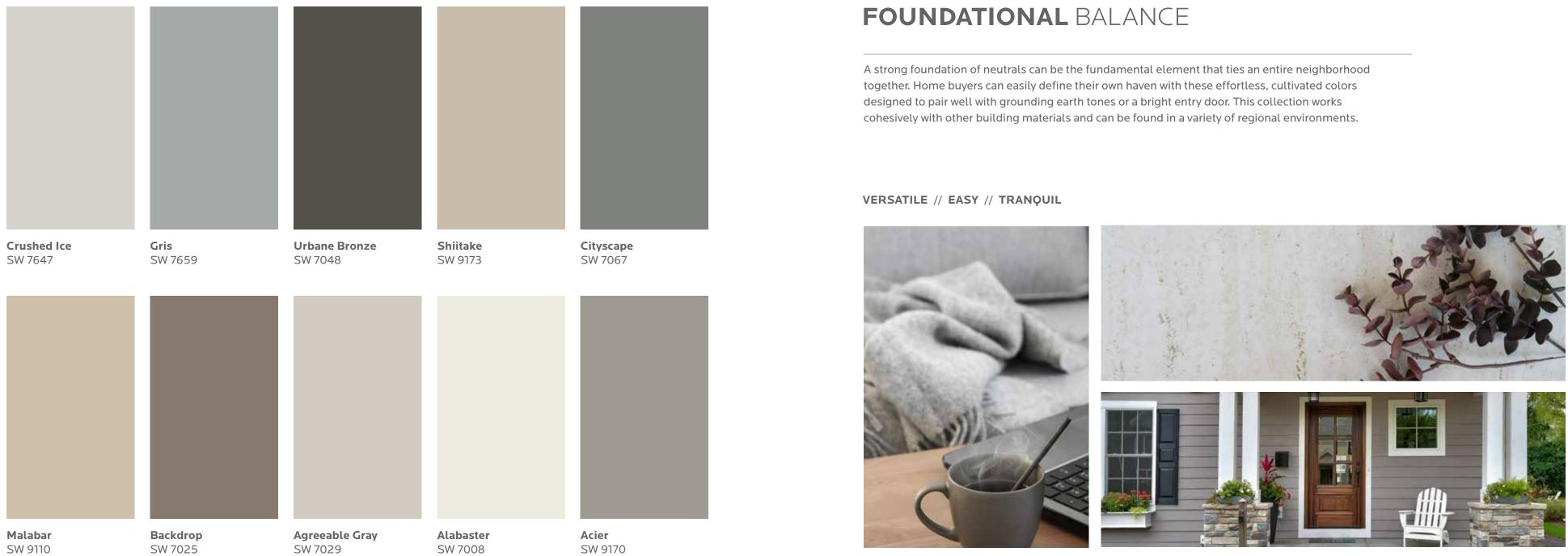
CLASSIC COMFORT

AUTHENTIC // SUBDUED // GROUNDED



FEATURED COLORS *Image 3* – SW 7640 Fawn Brindle // SW 7637 Oyster White // SW 7505 Manor House

FOUNDATIONAL BALANCE | VERSATILE // EASY // TRANQUIL



FOUNDATIONAL BALANCE

VERSATILE // EASY // TRANQUIL



FEATURED COLORS

Image 1 – SW 9173 Shiitake // SW 7008 Alabaster // SW 7025 Backdrop Image 2 – SW 7647 Crushed Ice // SW 7048 Urbane Bronze // SW 7067 Cityscape

FOUNDATIONAL BALANCE

VERSATILE // EASY // TRANQUIL



FEATURED COLORS Image 3 – SW 9170 Acier // SW 7048 Urbane Bronze

FOUNDATIONAL BALANCE

VERSATILE // EASY // TRANQUIL



FEATURED COLORS

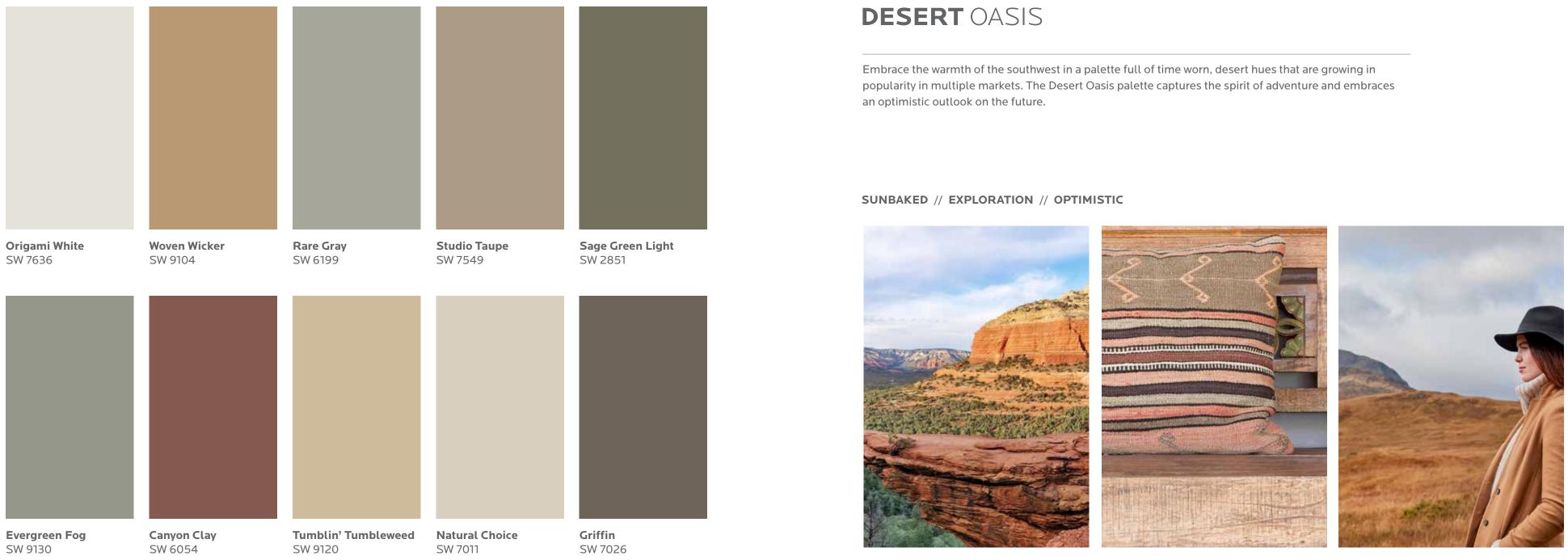
Image 1 – SW 9170 Acier // SW 7008 Alabaster // SW 7048 Urbane Bronze Image 2 – SW 7029 Agreeable Gray // SW 7067 Cityscape // SW 7008 Alabaster // SW 9179 Anchors Aweigh

FOUNDATIONAL BALANCE

VERSATILE // EASY // TRANQUIL



DESERT OASIS | SUNBAKED // EXPLORATION // OPTIMISTIC



DESERT OASIS

SUNBAKED // EXPLORATION // OPTIMISTIC



FEATURED COLORS Image 1 – SW 7011 Natural Choice // SW 7636 Origami White // SW 6199 Rare Gray // SW 6054 Canyon Clay

DESERT OASIS

SUNBAKED // EXPLORATION // OPTIMISTIC



FEATURED COLORS

Image 2 – SW 9130 Evergreen Fog // SW 7636 Origami White Image 3 – SW 7549 Studio Taupe // SW 7011 Natural Choice // SW 2851 Sage Green Light

DESERT OASIS

SUNBAKED // EXPLORATION // OPTIMISTIC



FEATURED COLORS *Image 1* – SW 9120 Tumblin' Tumbleweed // SW 7011 Natural Choice // SW 7026 Griffin

DESERT OASIS

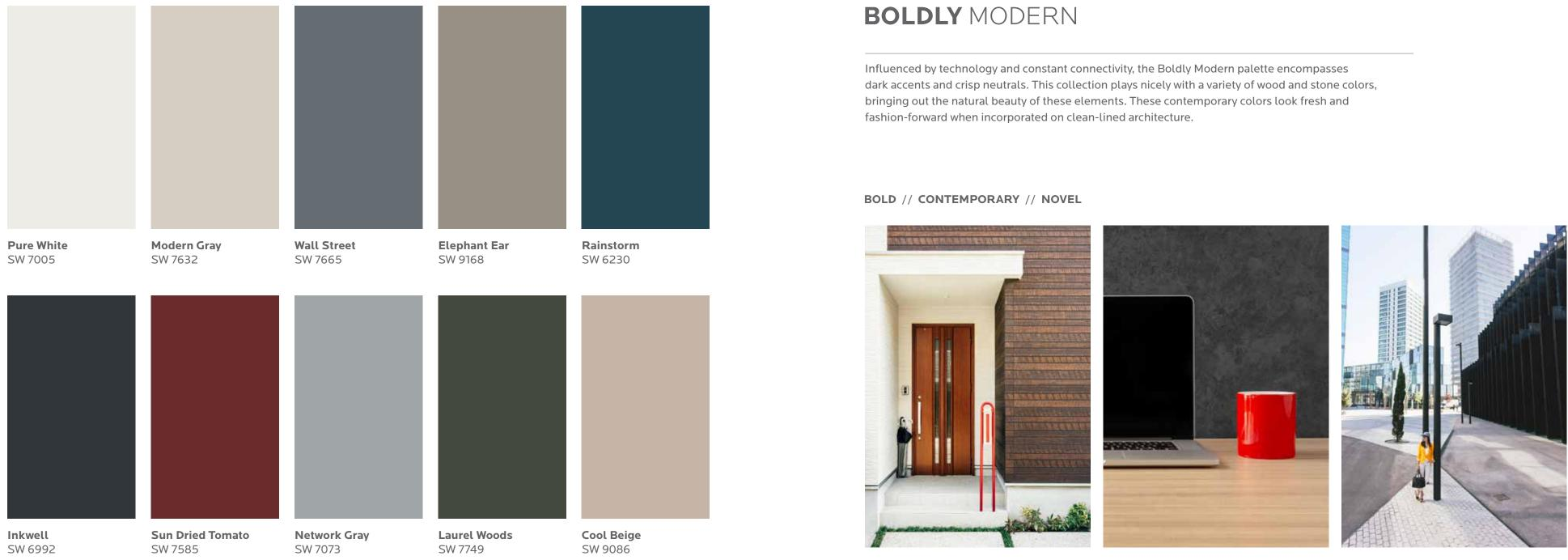
SUNBAKED // EXPLORATION // OPTIMISTIC





Image 2 – SW 7011 Natural Choice // SW 2851 Sage Green Light // SW 9104 Woven Wicker Image 3 – SW 6199 Rare Gray // SW 7026 Griffin

BOLDLY MODERN | BOLD // CONTEMPORARY // NOVEL



BOLDLY MODERN

BOLD // CONTEMPORARY // NOVEL



FEATURED COLORS

Image 1 – SW 9168 Elephant Ear // SW 7632 Modern Gray // SW 7005 Pure White Image 2 – SW 7005 Pure White // SW 6230 Rainstorm

BOLDLY MODERN

BOLD // CONTEMPORARY // NOVEL



FEATURED COLORS *Image 3* – SW 7749 Laurel Woods // SW 7005 Pure White

BOLDLY MODERN

BOLD // CONTEMPORARY // NOVEL



FEATURED COLORS

Image 1 – SW 7073 Network Gray // SW 7005 Pure White // SW 6992 Inkwell

BOLDLY MODERN

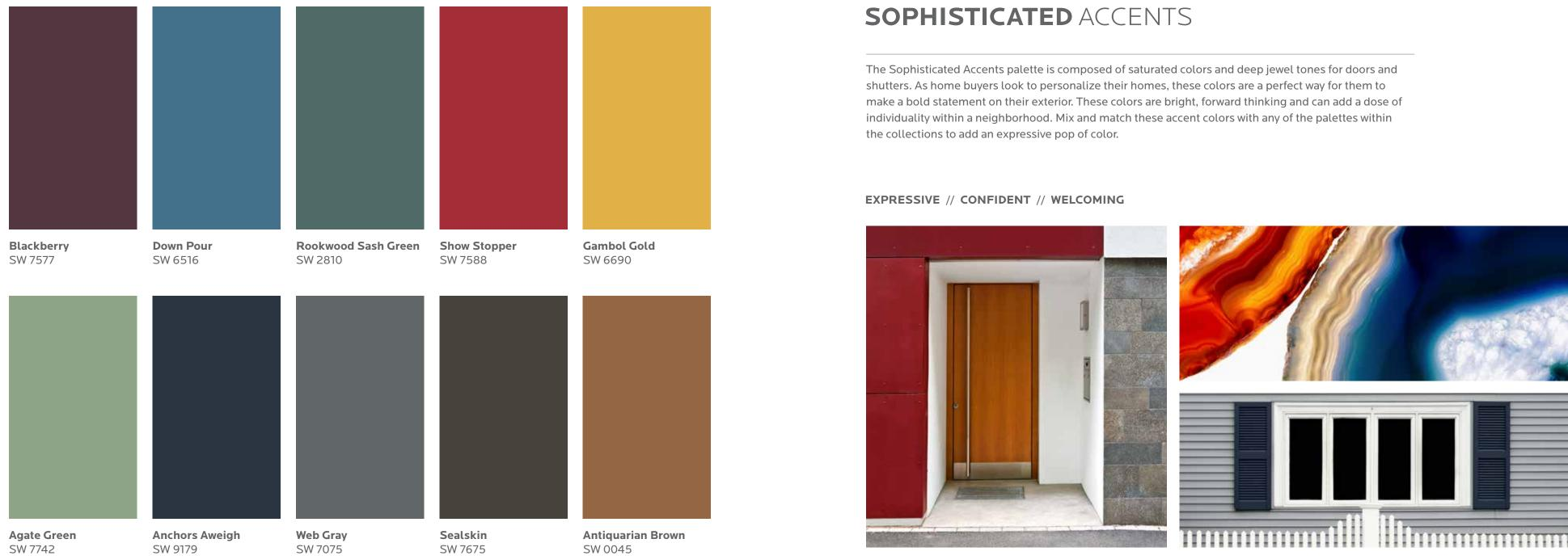
BOLD // CONTEMPORARY // NOVEL



FEATURED COLORS

Image 2 – SW 9168 Elephant Ear // SW 6992 Inkwell Image 3 – SW 7665 Wall Street // SW 7005 Pure White // SW 6992 Inkwell

SOPHISTICATED ACCENTS | EXPRESSIVE // CONFIDENT // WELCOMING



SOPHISTICATED ACCENTS

EXPRESSIVE // CONFIDENT // WELCOMING



FEATURED COLORS *Image 1* – SW 0045 Antiquarian Brown // SWVS 346 Touch Cream // SWVS 390 Box of Nails

SOPHISTICATED ACCENTS

EXPRESSIVE // CONFIDENT // WELCOMING



FEATURED COLORS

Image 2 – SW 7011 Natural Choice // SW 6199 Rare Gray // SW 7577 Blackberry Image 3 – SW 9104 Wickerwork // SW 7011 Natural Linen // SW 6516 Down Pour

SOPHISTICATED ACCENTS

EXPRESSIVE // CONFIDENT // WELCOMING




FEATURED COLORS

Image 1 – SW 7067 Cityscape // SW 7008 Alabaster // SW 9179 Anchors Aweigh Image 2 – SWVS 399 Tear Drop // SWVS 435 Pepper Shaker // SW 6690 Gambol Gold

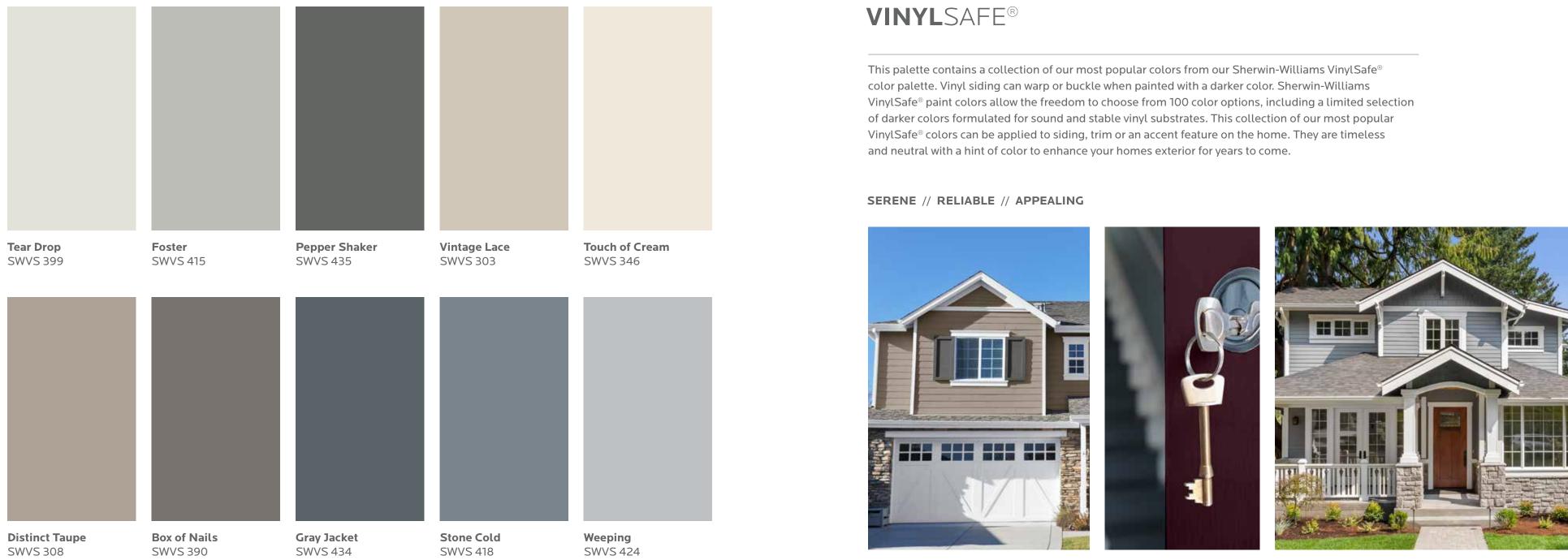
SOPHISTICATED ACCENTS

EXPRESSIVE // CONFIDENT // WELCOMING



FEATURED COLORS *Image 3* – SW 7075 Web Gray

VINYLSAFE[®] | SERENE // RELIABLE // APPEALING



VINYLSAFE[®]

SERENE // RELIABLE // APPEALING



FEATURED COLORS

Image 1 – SWVS 434 Gray Jacket // SWVS 424 Weeping // SWVS 418 Stone Cold Image 2 – SWVS 390 Box of Nails // SWVS 399 Tear Drop // SW 2810 Rookwood Sash Green // SW 7675 Sealskin

VINYLSAFE[®]

SERENE // RELIABLE // APPEALING



FEATURED COLORS *Image 3* – SWVS 415 Foster // SWVS 418 Stone Cold // SW 6690 Gambol Gold

VINYLSAFE[®]

SERENE // RELIABLE // APPEALING



FEATURED COLORS

Image 1 – SWVS 399 Tear Drop // SWVS 435 Pepper Shaker // SW 7588 Show Stopper Image 2 – SWVS 434 Gray Jacket // SWVS 346 Touch of Cream // SW 0045 Antiquarian Brown

VINYLSAFE[®]

SERENE // RELIABLE // APPEALING



FEATURED COLORS

Image 3 – SWVS 308 Distinct Taupe // SWVS 390 Box of Nails // SWVS 346 Touch of Cream // SW 6516 Down Pour

COLOR AT A GLANCE

COLORS THAT WORK TOGETHER IN CONCERT.

We designed our six new residential color palettes to work in harmony. You can select colors for your property entirely from one palette; alternately, you can select color from more than one palette. Whatever your selections, we've empowered you to give your property its own unique, marketable identity.

CLASSIC COMFORT

FOUNDATIONAL BALANCE

DESERT OASIS

BOLDLY MODERN

SOPHISTICATED ACCENTS

VINYLSAFE[®]

Pure White SW 7005	Alabaster SW 7008	Origami White SW 7636		Oyster White SW 7637
Malabar SW 9110	Cool Beige 9086	Tumblin' Tumbleweed SW 9120	I	Cupola Yellow SW 7692
Network Gray SW 7073	Gris SW 7659	Rare Gray SW 6199		Evergreen Fog SW 9130
Agate Green SW 7742	Rookwood Sash Green SW 2810	Wall Street SW 7665		Slate Tile SW 7624
Griffin SW 7026	Sage Green Light SW 2851	Web Gray SW 7075		Urbane Bronze SW 7048
Peppercorn SW 7674	Laurel Woods SW 7749	Naval SW 6244		Anchors Aweigh SW 9179

Modern Gray SW 7632	Natural Choice SW 7011	Crushed Ice SW 7647	Agreeable Gray SW 7029	Shiitake SW 9173	Elephant Ear SW 9168
	Woven Wicker	Studio Touro	Fawn Brindle		
Gambol Gold SW 6690	SW 9104	Studio Taupe SW 7549	SW 7640	Acier SW 9170	Backdrop SW 7025
Mountain Road	Cityscape	Wheat Penny	Antiquarian Brown	Canyon Clay	Blackberry
SW 7743	SW 7067	SW 7705	SW 0045	SW 6054	SW 7577
Down Pour	Rainstorm	Show Stopper	Fireweed	Sun Dried Tomato	Manor House
SW 6516	SW 6230	SW 7588	SW 6328	SW 7585	SW 7505
Sealskin	Touch of Cream	Vintage Lace	Distinct Taupe	Box of Nails	Pepper Shaker
SW 7675	SWVS 346	SWVS 303	SWVS 308	SWVS 390	SWVS 435
Inkwell SW 6992	Tear Drop SWVS 399	Foster SWVS 415	Weeping SWVS 424	Stone Cold SWVS 418	Gray Jacket SWVS 434

Colors provided by The Sherwin-Williams Company. Color samples shown approximate actual paint colors as closely as possible. The Cover The Earth logo and the Sherwin-Williams logo are trademarks owned or licensed by The Sherwin-Williams Company. ©2021 The Sherwin-Williams Company. CMD New Residential Color Solutions Lookbook (12/2021)

SHERWIN-WILLIAMS.